



SUMMARY 2016-18



Batch size

420



Placed

408



Outcome

97.14% PLACED



No. of Companies

117



KEY RECRUITERS 2016-18



































PLACEMENT HIGHLIGHTS 2016-18



Highest Package (International)

INR 18.00 LAKH



Highest Package (Domestic)

INR 15.00 LAKH





PGDM OVERALL COMPARATIVE PLACEMENT HIGHLIGHT 2016-18




8.14 LAC

Average INR CTC 2017-19 (as on 28th Feb. 2019)

7.68 LAC

Average INR CTC 2016-18

7.50 LAC
Average INR CTC 2015-17





PGDM-IB OVERALL COMPARATIVE PLACEMENT HIGHLIGHT 2016-18




7.87 LAC

Average INB CTC 2017

Average INR CTC 2017-19 (as on 28th Feb. 2019)

7.48 LAC
Average INR CTC 2016-18

7.21 LACAverage INR CTC 2015-17






PGDM-IBM OVERALL COMPARATIVE PLACEMENT HIGHLIGHT 2016-18



7.67 LAC
Average INR CTC 2017-19
(as on 28th Feb 2019)

7.17 LAC
Average INR CTC 2016-18

7.14 LAC
Average INR CTC 2015-17






PGDM-RM OVERALL COMPARATIVE PLACEMENT HIGHLIGHT 2016-18



7.73 LAC
Average INR CTC 2017-19
(as on 28th Feb 2019)

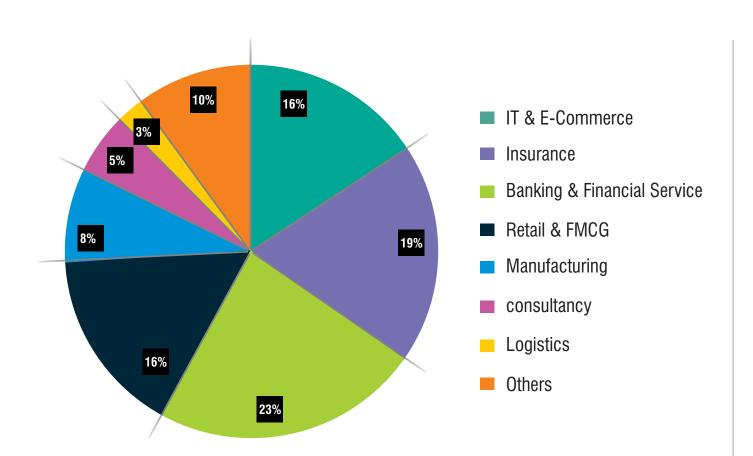
7.03 LAC
Average INR CTC 2016-18

7.32 LAC
Average INR CTC 2015-17





SECTORIAL ANALYSIS 2016-18



97.14% PLACED



KEY RECRUITERSPGDM & PGDM (IB)

2016-18







































































































KEY RECRUITERS PGDM (IBM) 2016-18



































KEY RECRUITERS PGDM (RM) 2016-18















































Birla Institute of Management TechnologyPlot No. 5, Knowledge Park II, Greater Noida (NCR) Uttar Pradesh-201 306, India

Tel: +91-120-2323001-10 (Ext. 355 / 326 / 327 / 328) Fax: +91-120-2323022/25









www.bimtech.ac.in